## Charlotte

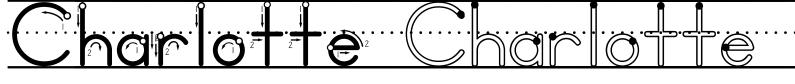
## "Charlotte's Worksheet"

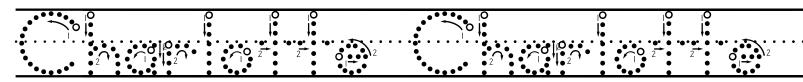
- □ 1. Print the word as neatly as you can.
- $\Box$  2. Leave a finger space between the words.

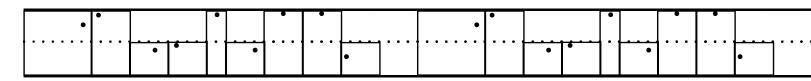


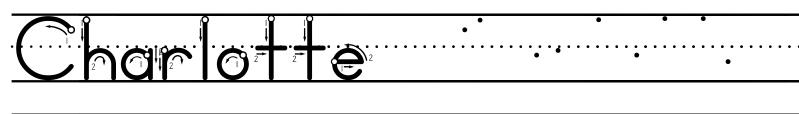
 $\checkmark$ 

 $\Box$  3. Circle your three best words.











Printing Like a Pro! Developed by: Ivonne Montgomery, MRSc, OT and Jill Zwicker, PhD, OT, (C) Sunny Hill Health Centre for Children, 2017 Created using: Educational Fontware, 2012 http://www.childdevelopment.ca/School-Age\_Therapy\_Practice\_Resources.aspx