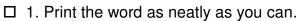
Lilli

"Lilli's Worksheet"



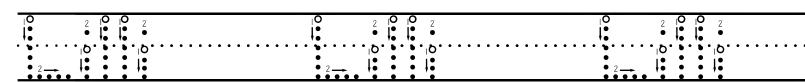
 \Box 2. Leave a finger space between the words.

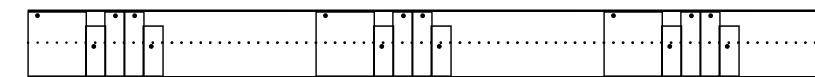


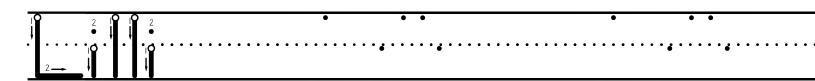
 \checkmark

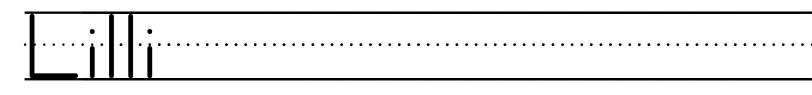
□ 3. Circle your three best words.

<u> </u>	•	









Printing Like a Pro! Developed by: Ivonne Montgomery, MRSc, OT and Jill Zwicker, PhD, OT, (C) Sunny Hill Health Centre for Children, 2018 Created using: Educational Fontware, 2012 http://www.childdevelopment.ca/School-Age_Therapy_Practice_Resources.aspx