


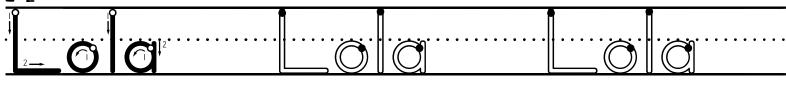
"Lola's Worksheet"

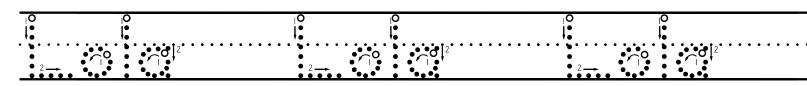
- \Box 1. Print the word as neatly as you can.
- \Box 2. Leave a finger space between the words.

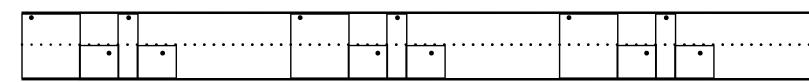


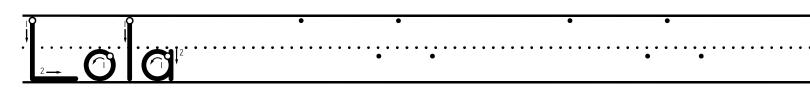
 \checkmark

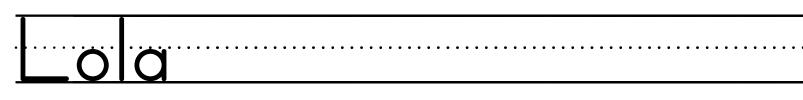
□ 3. Circle your three best words.











Printing Like a Pro! Developed by: Ivonne Montgomery, MRSc, OT and Jill Zwicker, PhD, OT, (C) Sunny Hill Health Centre for Children, 2018 Created using: Educational Fontware, 2012 http://www.childdevelopment.ca/School-Age_Therapy_Practice_Resources.aspx