
Sam

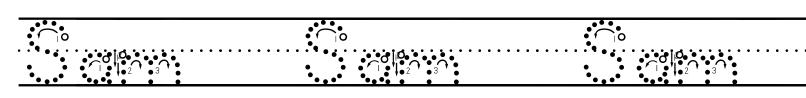
"Sam's Worksheet"

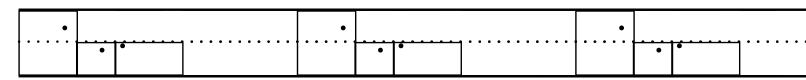
- □ 1. Print the word as neatly as you can.
- \Box 2. Leave a finger space between the words.
- □ 3. Circle your three best words.

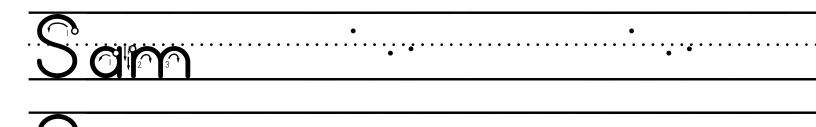


 \checkmark









Printing Like a Pro! Developed by: Ivonne Montgomery, MRSc, OT and Jill Zwicker, PhD, OT, (C) Sunny Hill Health Centre for Children, 2017 Created using: Educational Fontware, 2012 http://www.childdevelopment.ca/School-Age_Therapy_Practice_Resources.aspx