
Functional Words

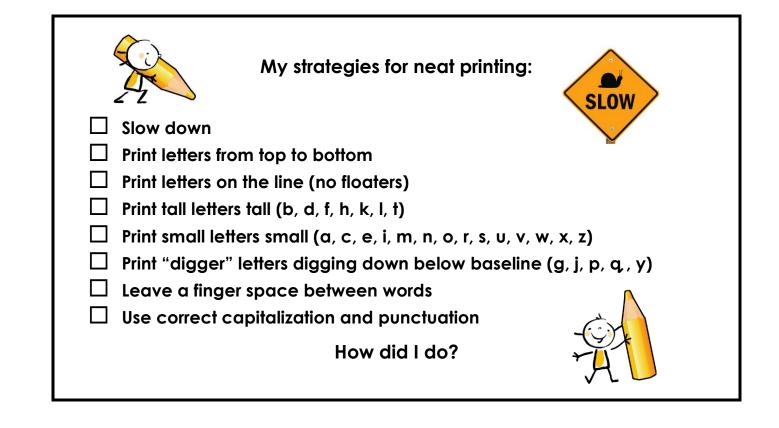


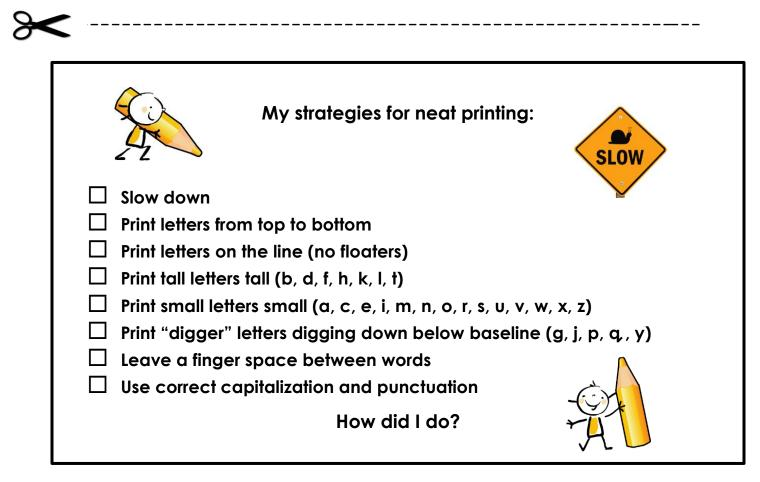
Months of the Year

Printing Like a Pro!

By Ivonne Montgomery, MRSc, OT and Jill Zwicker, PhD, OT (C) Sunny Hill Health Centre for Children, 2017 Created Using: Educational Fontware, 2012 May be reproduced for instructional purposes. Worksheets and other supporting materials can be found at: http://www.childdevelopment.ca/School-Age_Therapy_Practice_Resources.aspx

Key Strategies for Neat Printing



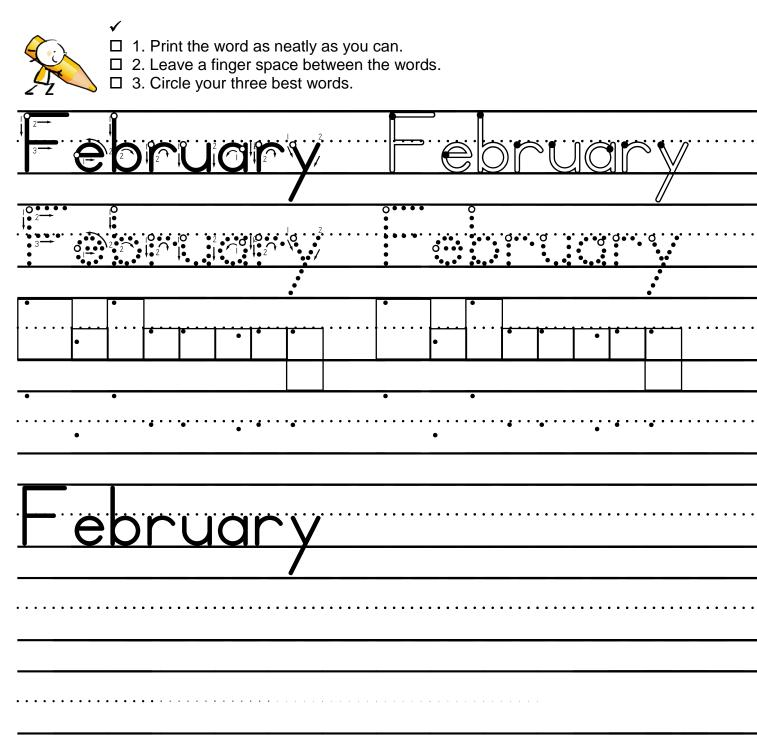


January


Functional Words: Months of the Year

	🛛 🗆 2. Lea	ve a finger s	s neatly as yo pace betweer best words.	ou can. n the words.				
			¥²		<u> </u>	UQF		••••
			, , , , , , , , , , , , , , , , , , ,	••••	• • • • • • • • • • • • • • • • • • •	a		
•	•	· · · ·	•	•	• • •	• • •		••••
•	• • • • • • • • •	•••••	·•••••••••••••••••••••••••••••••••••••	•	• • • • • • • • • •	••••••	···· · ·····	••••
J	anu	Jar	·Y			•••••		• • • • • •
			·····			•••••		••••
	•••••••••		• • • • • • • • • • • •					



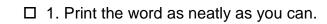







April

Functional Words: Months of the Year




- \Box 2. Leave a finger space between the words.
- □ 3. Circle your three best words.

1




May



June

Functional Words: Months of the Year




July

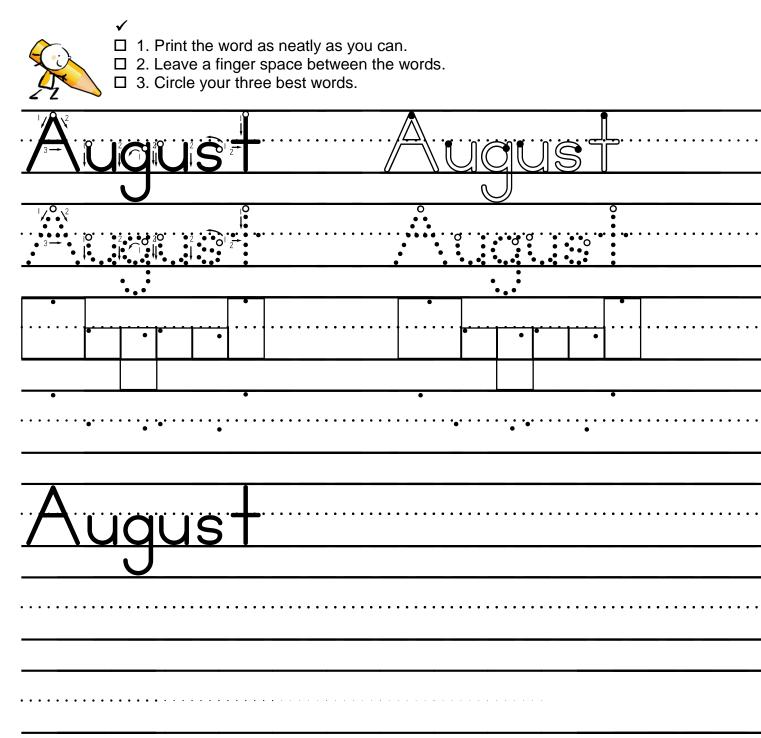
Functional Words: Months of the Year



- \Box 1. Print the word as neatly as you can.
- □ 2. Leave a finger space between the words.
- □ 3. Circle your three best words.





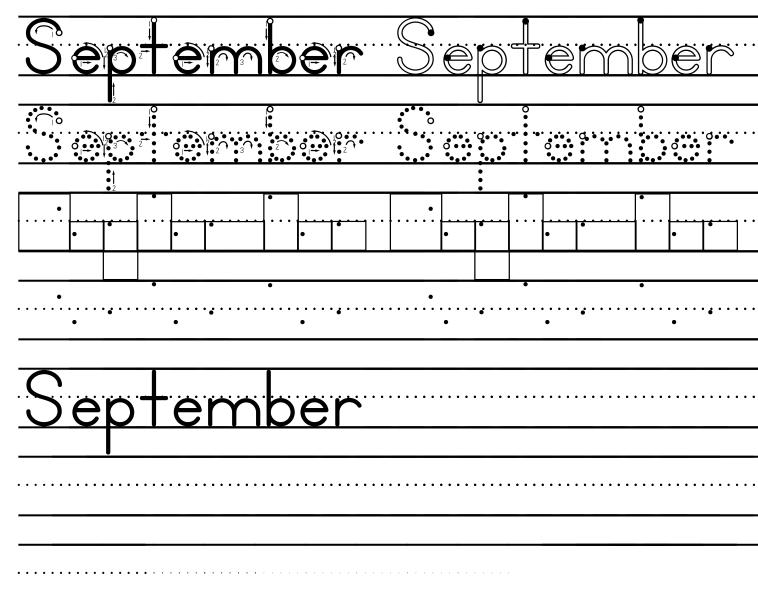


September

Functional Words: Months of the Year




- \Box 1. Print the word as neatly as you can.
- \Box 2. Leave a finger space between the words.
- \Box 3. Circle your three best words.



October

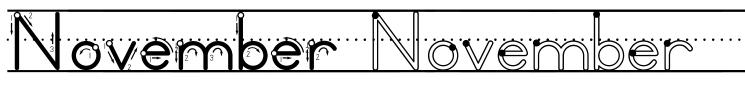
Functional Words: Months of the Year

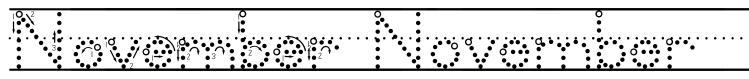


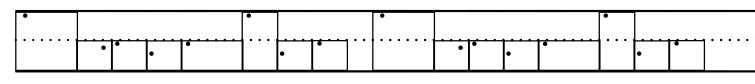




- □ 1. Print the word as neatly as you can.
- \Box 2. Leave a finger space between the words.
- □ 3. Circle your three best words.





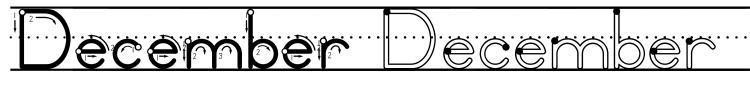


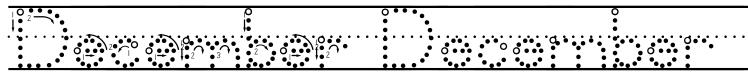


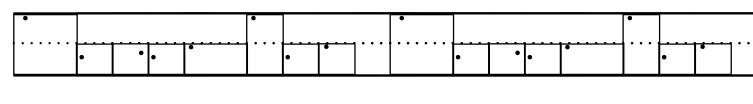




- □ 1. Print the word as neatly as you can.
- \Box 2. Leave a finger space between the words.
- □ 3. Circle your three best words.







December